

SPEC SHEET

PRODUCT DESCRIPTION

- PARKER 73 Modular Double Basin with Infinity Solid Surface counter top

- Wall mount cabinet with BLUM mounting hardware

- Cabinet available in Matte White, Rock Grey, Natural Walnut, Brushed White Oak, and Black Elm

- Hardwood plywood construction with laquer paint, or natural wood veneer

- Soft close and full extension drawers

- Aluminum handles available in Polish Chrome, Brushed Nickel, Matte Black, or Brushed Gold

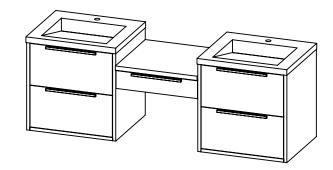
- Solid Surface counter top with integrated basins and infinity drains in Matt White

- Drain assembly and 10" drain tail included

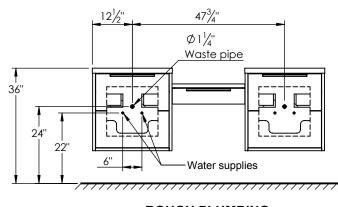
- Solid Surface material is 38% polyester resin and 60% aluminum hydroxide powder

- Basin depth is 3 1/2"

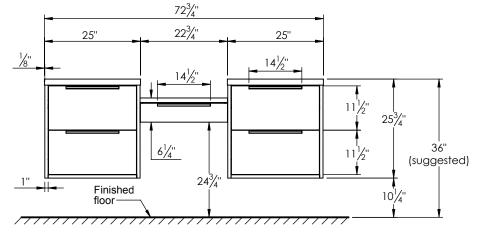
ROUGHING-IN DIMENSIONS

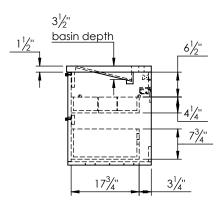


$\begin{array}{c} 12^{1}/2^{"} \\ 5^{"} \\ 14^{1}/2^{"} \\ 3^{1}/2^{"} \\ 3^{1}/2^{"} \\ 18^{"} \\ 18^{"} \\ \end{array}$



ROUGH PLUMBING





FRONT VIEW

SIDE VIEW