

PRODUCT DESCRIPTION

SPEC SHEET

- PARKER 79 Modular Double Basin with Infinity Solid Surface counter top
- Wall mount cabinet with BLUM mounting hardware

- Cabinet available in Matte White, Rock Grey, Natural Walnut, White Brushed Oak, and Black Elm

- Hardwood plywood construction with laquer paint, or natural wood veneer

- Soft close and full extension drawers

- Aluminum handles available in Polish Chrome, Brushed Nickel, Matte Black, or Brushed Gold

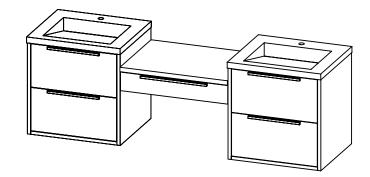
- Solid Surface counter top with integrated basins and infinity drains in Matt White

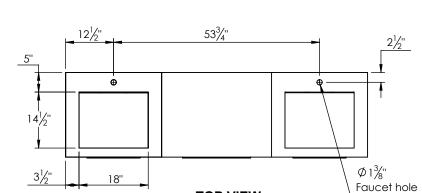
- Drain assembly and 10" drain tail included

- Solid Surface material is 38% polyester resin and 60% aluminum hydroxide powder

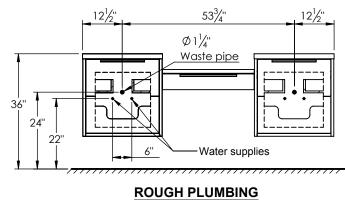
- Basin depth is 3 1/2"

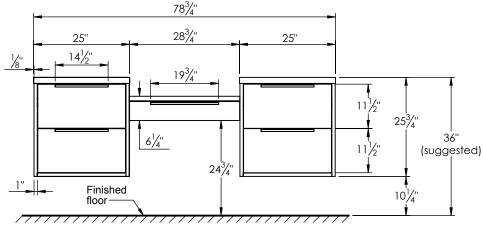
ROUGHING-IN DIMENSIONS

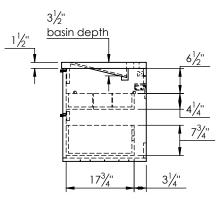




TOP VIEW







FRONT VIEW

SIDE VIEW